

Directions

You Will Need:

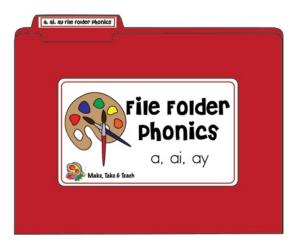
10 file folders. I chose to use color file folders and matched the borders to the file folder. The teal border was designed for the yellow file folders.
Velcro strips

- •Dry erase marker for each activity
- •Small baggies for storing the word cards
- •Optional: brass clasps to clip baggies on file folders

Assembly Directions:

- •Print pages 4-43 on office paper
- •Print pages 44-53 on cardstock
- •Cut templates from pages 4 to 43 along the dotted lines
- •Glue the file title on the front of each file folder activity
- •Glue the activity tab on the tab of the file folder

•Glue the fill-in-the-blank template on the back of the file folder as shown below.






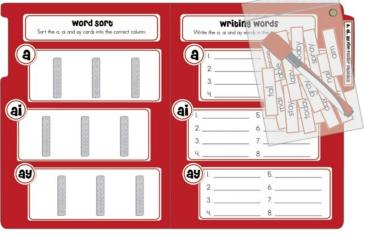
 Laminate the word cards and place a rough side velcro on the back side of each word card. •Sorting and writing templates have either 2-, 3- or 4 areas. Glue templates on the inside of the file folder as shown

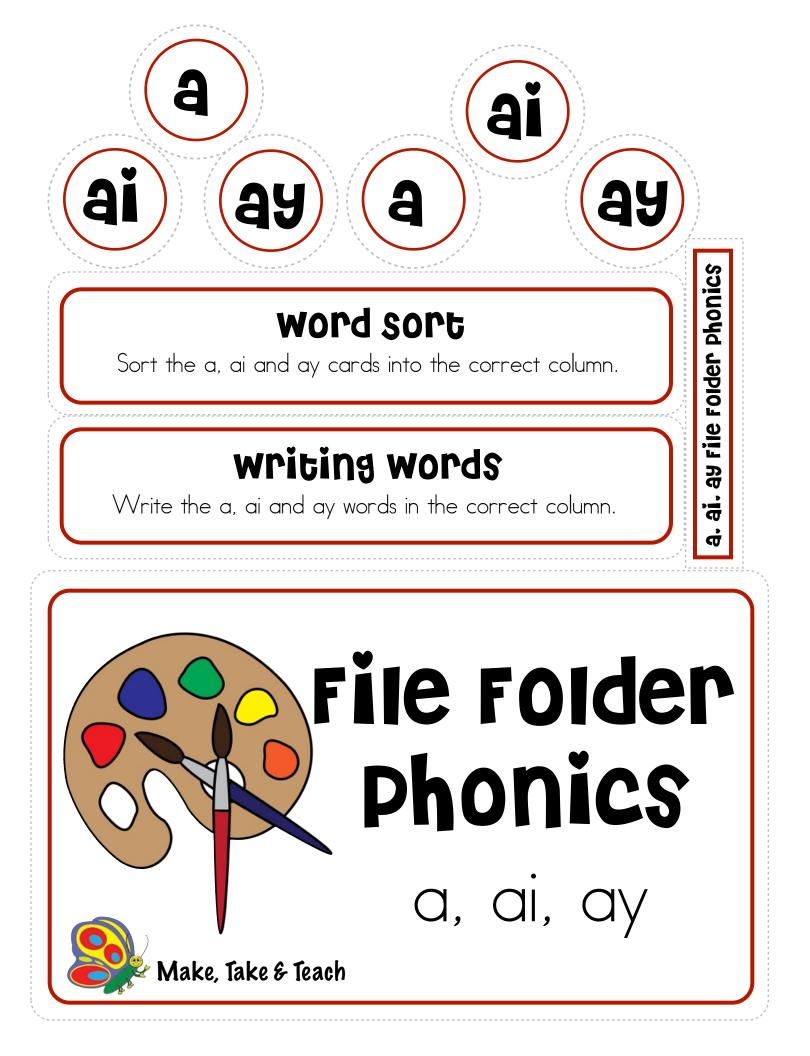
•Laminate the file folders

•Place velcro strip(s) (soft side) on the sorting templates as shown below:



Place the word cards and dry erase marker in the baggie
Punch a hole on the upper right hand corner of the file folder and a hole in the upper right hand corner of the baggie. Using the brass clasp, clip the baggies on the folders.





a/ai/ay

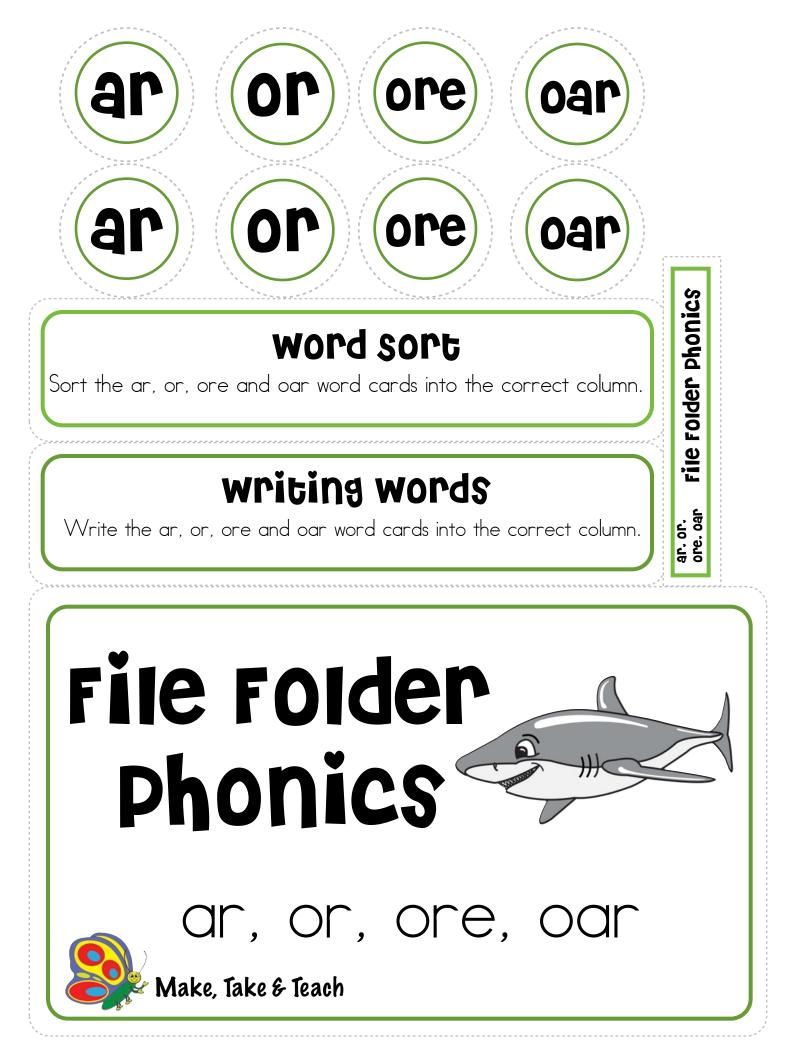
| J |
|-----|
| :=: |
| ١ |
| |
| |
| |
| |
| |
| |
| J |
| 122 |
| |
| |
| |
| |
| |
| |
| |
| |

a/ai/ay


| I | 5 |
|--|---|
| 2 | 6 |
| З | 7 |
| 4 | 8 |
|);;;;;;;;;;;;;;;;;;;;;;;;;;;;;;;;;;;;; | |
| I | 5 |
| 2 | 6 |
| 3 | 7 |
| Ч | 8 |
| | |
| , | 5 |
| 2 | 6 |
| 3 | 7 |
| 4 | 8 |

a/ai/ay


| Fill in the Blank Write the word in the blank to complete the sentence. | | | | | | |
|---|--------------------------|--------------|--------------------------|------|--|--|
| | train table | • | Today pail | | | |
| I. The _ | | with the $ $ | baby is pre [.] | tty. | | |
| 2. The de | og is chasin | g his | · | | | |
| 3. Put th | e plate on | the | | | | |
| 4. The _ | | has a ca | boose. | | | |
| 5. I neec | 5. I need a hammer and a | | | | | |
| 6. The kids want to outside. | | | | | | |
| 7 is his birthday! | | | | | | |
| 8. Fill the with water. | | | | | | |
| 9. He dia | dn't finish h | is work. H | le's being _ | | | |
| 10.They v | will | their | - babysitter | | | |



ar/or/ore/oar



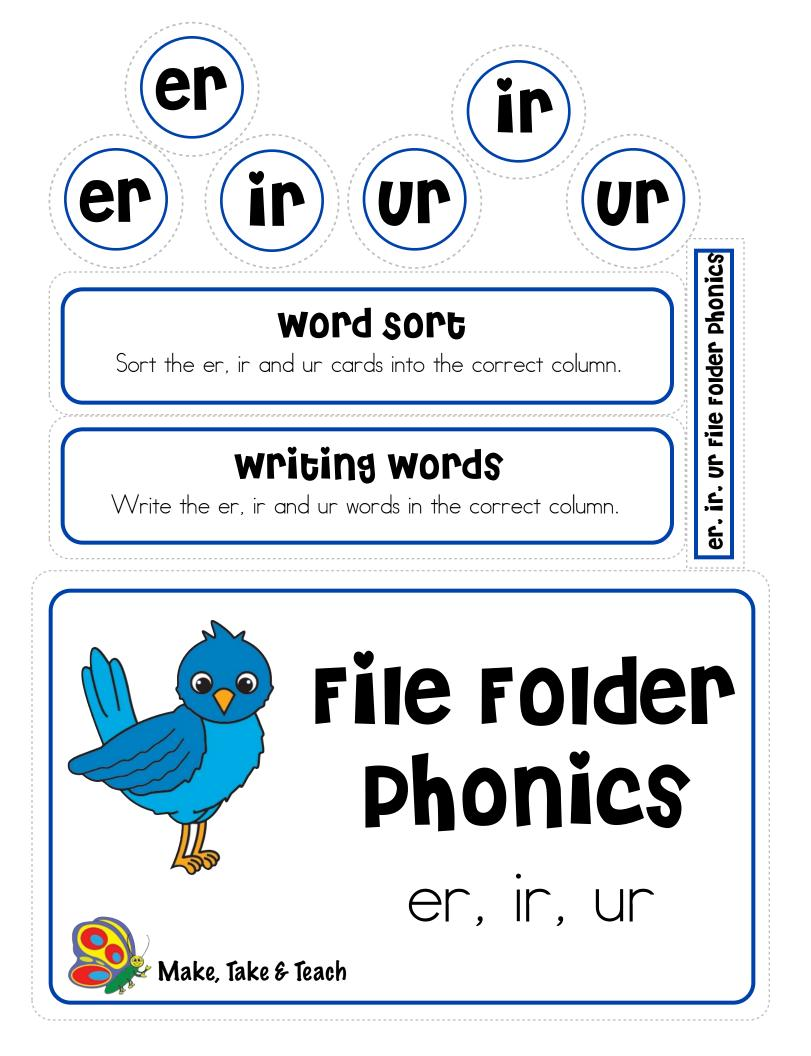
ar/or/ore/oar



Fill in the Blank

Write the word in the blank to complete the sentence.

| | born | | oar | | |
|------------------------------|----------------------------|-----------|---------------|---------|--|
| shore | storm | art | hoarse | garden | |
| I. The bak | oy was | | _ today. | | |
| 2. I love to | o walk alor | ng the | | | |
| 3. Place th | ne | by | the plate. | | |
| 4. I would | like some <u>.</u> | | cookies | please. | |
| 5. My voic | ce is | | | | |
| 6. The | | woke me | in the mor | ning. | |
| 7. Place th | 7. Place the in the water. | | | | |
| 8. My favorite class is | | | | | |
| 9. A big is coming tomorrow. | | | | | |
| 10.The vec | getables ar | re growin | g in the $_$ | | |



| er/ir/ur | |
|----------|--|
|----------|--|

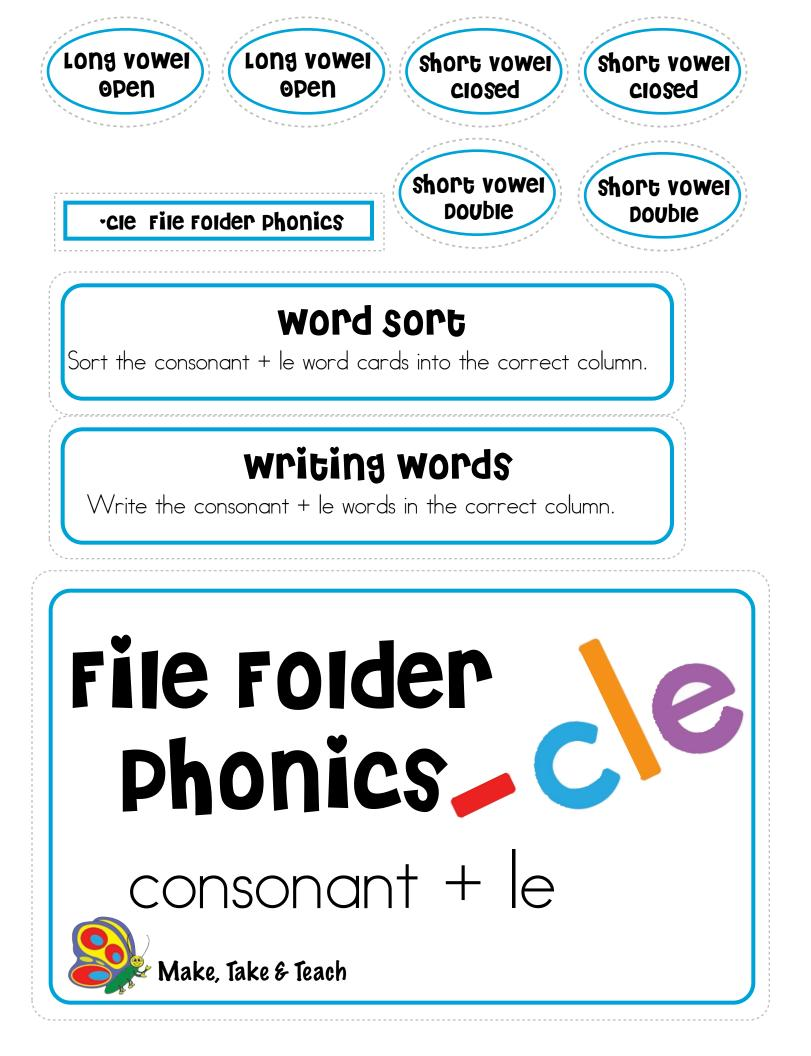
| (| |
|---|---|
| | |
| | |
| | |
| | |
| | |
| | |
| | |
| | |
| | |
| | |
| | |
| | |
| | |
| | |
| | |
| | |
| 1 | |
| | |
| | J |
| | |
|);;;;;;;;;;;;;;;;;;;;;;;;;;;;;;;;;;;;;; | |
| | |
| | |
| [| |
| | |
| | |
| | |
| | |
| | |
| | |
| | |
| | |
| | |
| | |
| | |
| | |
| | |
| | |
| | |
| | |
| | |
| | |
| | |
| | |
| ,, | |
| | |
| | |
| | |
| | |
| | |
| | |
| | |
| | |
| | |
| | |
| | |
| | |
| | |
| | |
| | |
| | |
| | |
| | |
| | |
| | |
| | |
| | |
| | |
| | |

er/ir/ur


| 5 |
|---|
| 6 |
| 7 |
| 8 |
| |
| 5 |
| 6 |
| 7 |
| 8 |
| |
| 5 |
| 6 |
| 7 |
| 8 |
| |

er/ir/ur

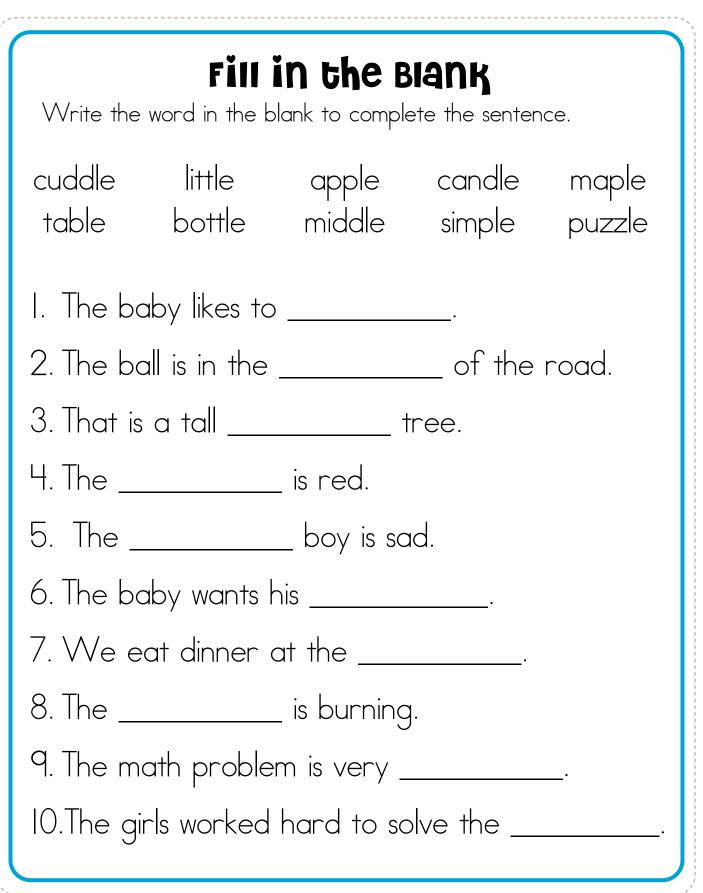
Fill in the Blank Write the word in the blank to complete the sentence. first germs birthday curl shirt purple furry hurt clerk bird I. The _____ made her sick. 2. The _____ at the store is nice. 3. My favorite color is _____. 4. He was _____ in line. 5. She has a beautiful _____ in her hair. 6. I bought my _____ at the store. 7. The boy was _____ after he fell. 8. The _____ is in the nest. 9. It is her _____ today. 10.The kitten is very _____.

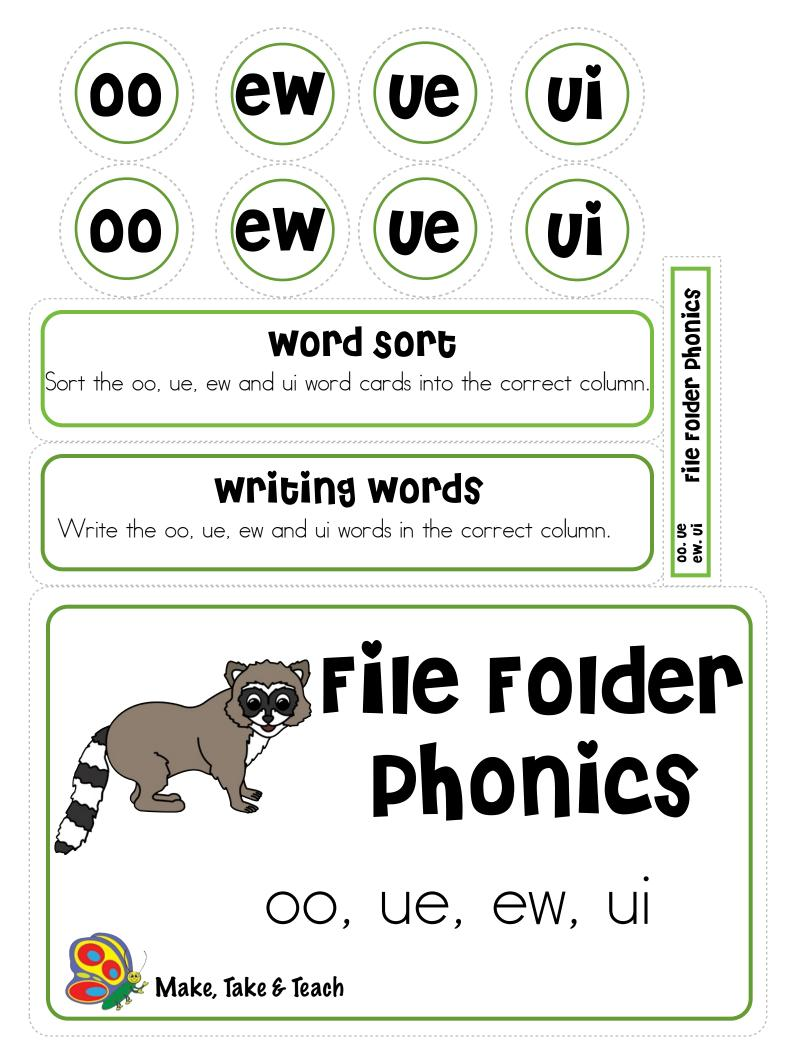


| | | | |
|------|------|------|------|
| | | | |
| | | | |
| | | | |
| | | | |
| | | | |
| | | | |
| | | | |
| | | | |
| | | | |
| | | | |
| | | | |
| | | | |
| | | | |
| | | | |
| | | | |
| | | | |
| | | | |
| | | | |
| | | | |
| | | | |
| | | | |
| | | | |
| | | | |
| | | | |
| | | | |
| | | | |
| | | | |
| | | | |
| | | | |
| | | | |
| | | | |
| | | | |
| | | | |
| | | | |
| | | | |
| | | | |
| | | | |
| | | | |
| | | | |
| | | | |
| | | | |

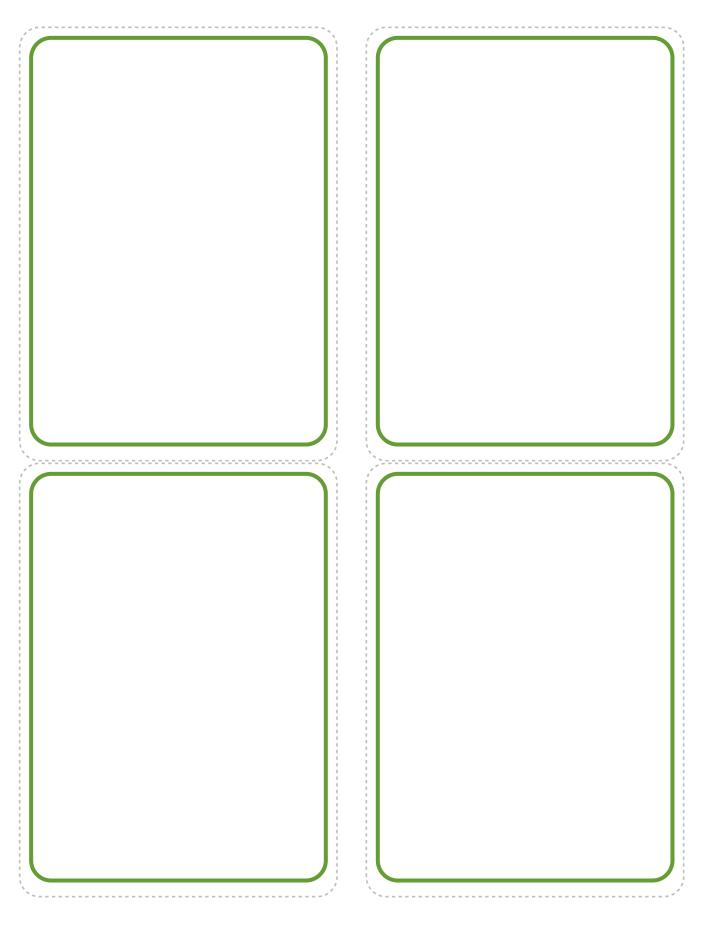


cle






oo/ew/ue/ui



oo/ew/ue/ui




Fill in the Blank

Write the word in the blank to complete the sentence.

| | | blue scoop | | drew tooth |
|------------------------|-------------------|---------------|-------------|---------------|
| I. Peache | s are my | favorite _ | | |
| 2. He | | the ball t | o the catcl | ner. |
| 3. Tom ate | e his cere | eal with a _ | | |
| 4. She | | _ her teac | her a pictu | ure. |
| 5. Be sure | to | yo | our food. | |
| 6. Anna's _. | | is loos | e. | |
| 7. The wind | d | in th | ne sails. | |
| 8. I would | like two <u>-</u> | | _ of ice c | ream. |
| 9. Put on v | your | | lt's cold c | outside. |
| 10 | IS | nis favorite | e color. | |
| | | | | |



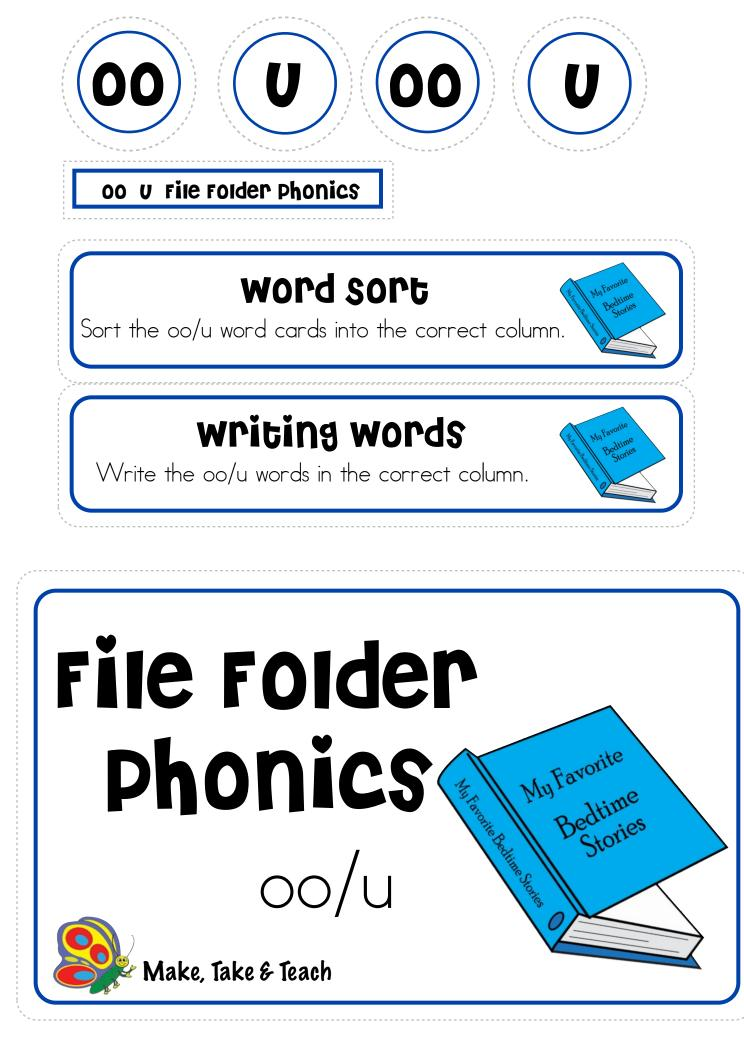
oy/oi




oy/oi 7. _____ 8._____ 2. 3. q _____ Ц 0.____ 5. ||.____ 12. 6. 7. _____ 2. 8. ____ 3. q 4 Ю.____ ____ 5. ||. ___ _____ |2. _____ 6. _____

oy/oi

Fill in the Blank Write the word in the blank to complete the sentence. enjoy toy spoil coin join soil boy loyal cowboy noisy I. The baby has a new _____. 2. The _____ is shiny. 3. Please ______ the rest of the class. 4. The _____ rode the horse. 5. I really _____ dancing. 6. Put the seeds in the _____. 7. You are a _____ friend. 8. That food will ______ if you don't put it in the refrigerator. 9. The class is very _____. 10.The _____ is in my class.



oo/u

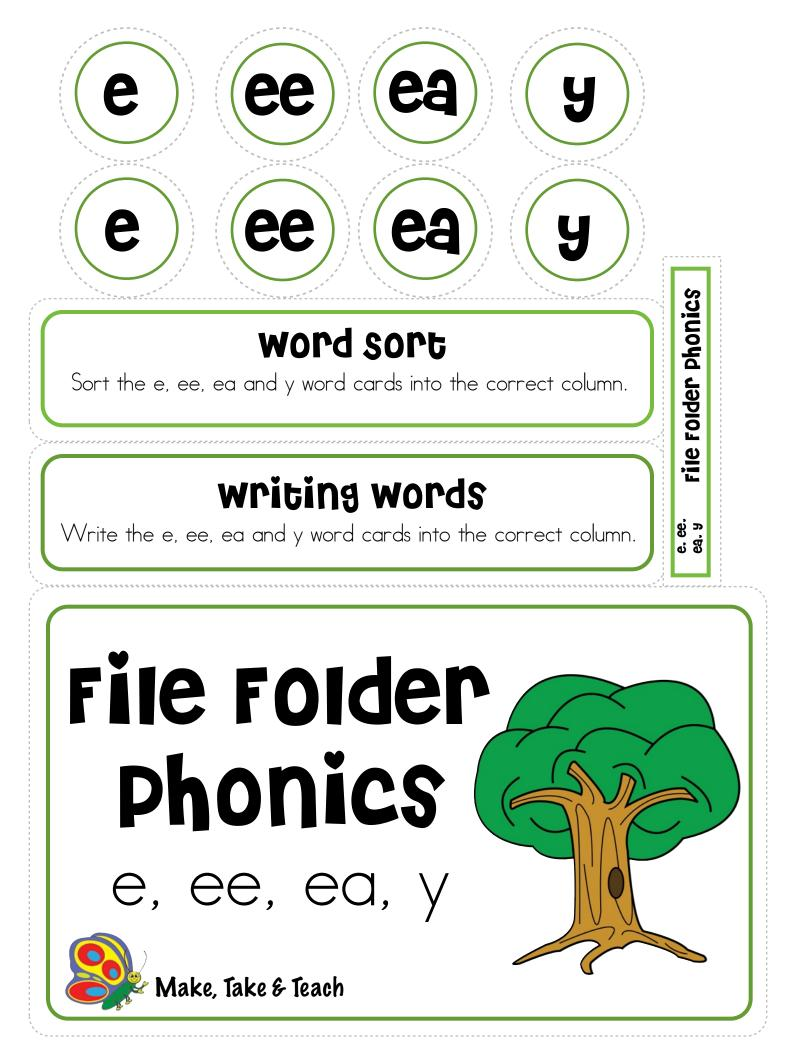


| I | 7 |
|-------------|-------------------|
| 2 | 8 |
| 3 | q |
| Ч | 10 |
| 5 | |
| 6 | 2 |
| ····· | ······ |
| | 7 |
| ··· | / · |
| 2 | 7 · 8 |
| 2. 3. | 7 8 9 |
| Ζ | 7 8 9 10 |
| Ζ | 8 9 |


oo/u


oo/u

| Write the v | | in the E lank to compl | BIANK ete the sentenc | e. | | |
|---------------------|---------------------|----------------------------------|---------------------------------|----------|--|--|
| book full | bush put | good look | pudding cook | | | |
| I. I | | in the line | a long time | <u>)</u> | | |
| 2. The | | is easy | to read. | | | |
| 3. Please | | your | - dishes awa | у. | | |
| 4. I love | 4. I love chocolate | | | | | |
| 5 at my new dress. | | | | | | |
| 6. The glass is | | | | | | |
| 7. That is green. | | | | | | |
| 8. My mom is a good | | | | | | |
| 9. That is | one | | cookie. | | | |
| 10.Don't | | me! | | | | |



e/ee/ea/y





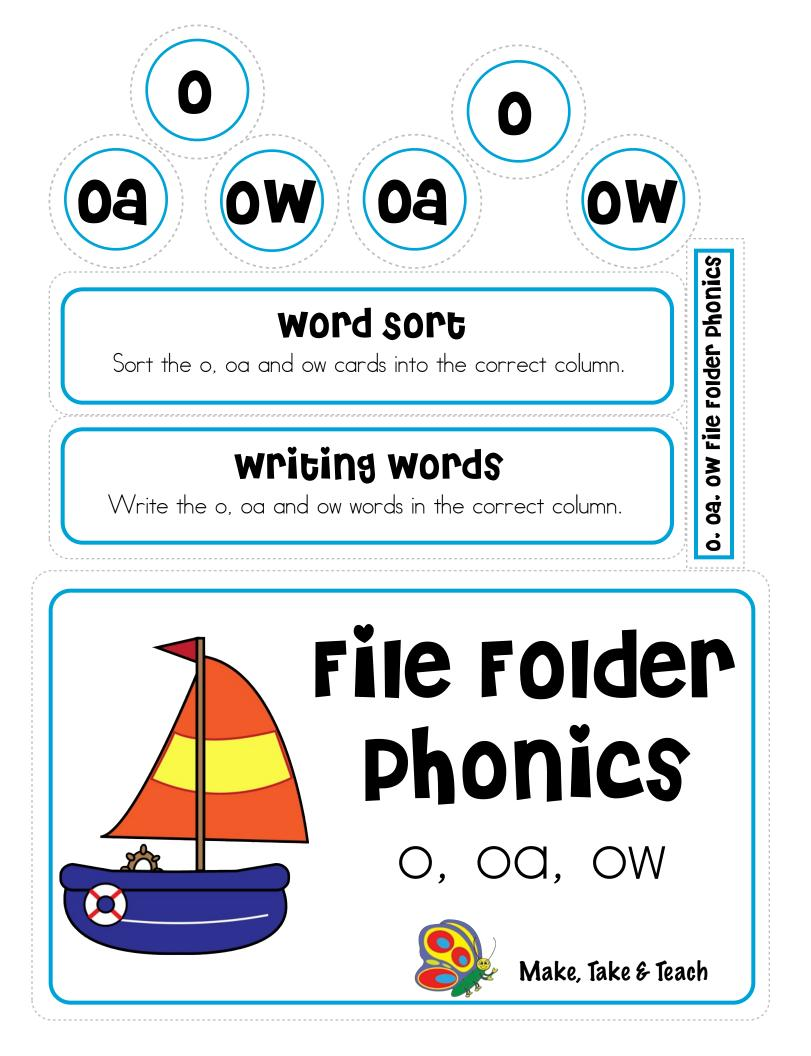
e/ee/ea/y

e/ee/ea/y

Fill in the Blank


Write the word in the blank to complete the sentence.

| - | | | street | | |
|-----------------------------|---------------------------------------|-----------------|----------------|-------------|--|
| tree | lucky | He | beach | green | |
| I. My frien | d cannot | keep a <u>.</u> | | | |
| 2. I need to |) | my | bedroom. | | |
| 3. The large | e oak | | _ is fun to c | climb. | |
| 4. He's | | He wi | ns all the tin | ne <u>l</u> | |
| 5. I love to | 5. I love to go to the in the summer. | | | | |
| 6. The | | is eating | the carrot. | | |
| 7. Cross the at the corner. | | | | | |
| 8. My favorite color is | | | | | |
| q _. | is my | y very be | est friend. | | |
| 10.My sister can be very | | | | | |



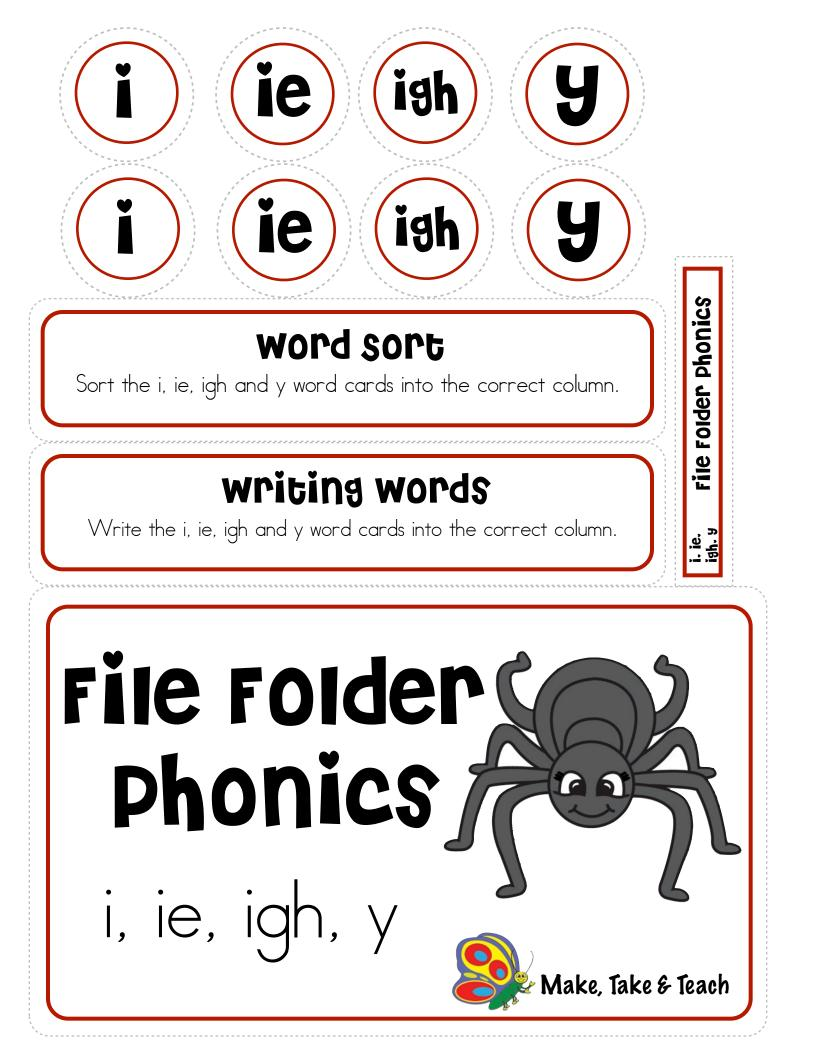
| 1 | | 1 |
|-----|-----|-----|
| 0/0 | ca/ | ′ow |
| - / | 7 | |

| 7 | |
|---|--|
| | |
| | |
| | |
| | |
| | |
| | |
| | |
| | |
| | |
| | |
| | |
| | |
| | |
| | |
| | |
| | |
| | |
| | |
| | |
| | |
| | |
| | |
| | |
| | |
| | |
| | |
| | |
| | |
| | |
| | |
| | |
| | |
| | |
| | |
| | |
| | |
| | |
| | |
| | |
| | |
| | |
| | |
| | |
| | |
| | |
| | |
| | |
| | |
| | |
| | |
| | |
| | |
| | |
| | |
| | |
| | |
| | |
| | |
| | |
| | |
| | |
| | |
| | |
| | |
| | |
| | |
| | |
| | |
| | |
| | |
| | |
| | |
| | |
| | |
| | |
| | |
| | |
| | |

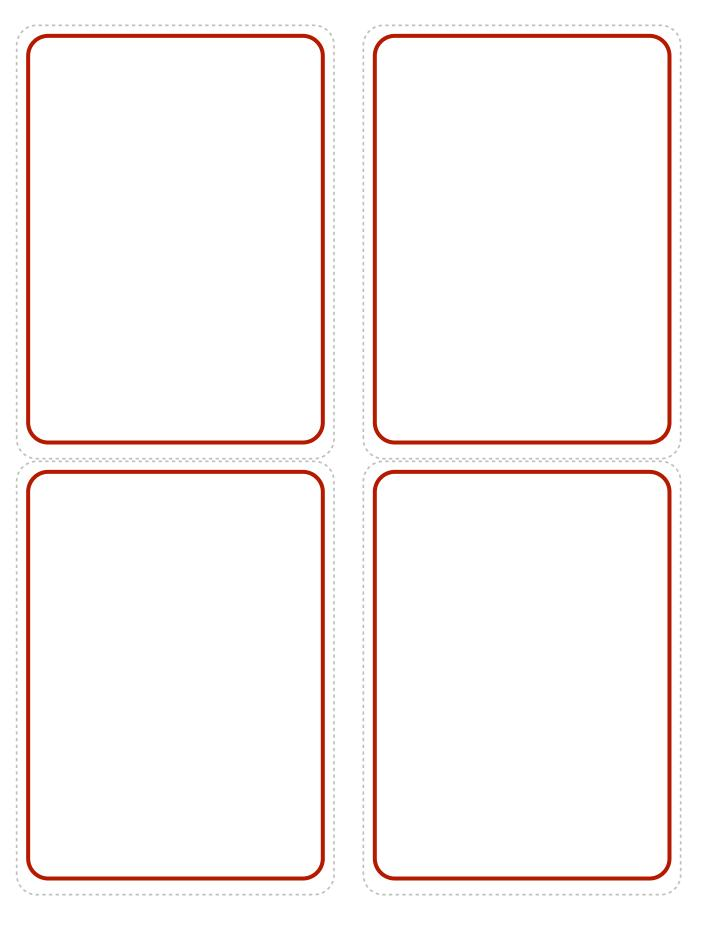



o/oa/ow

| Fill in the Blank Write the word in the blank to complete the sentence. | | | | | |
|---|------------|--|------------------|--|--|
| snow road | | | window throat | | |
| I. The kids love to play in the | | | | | |
| 2. I love to bubbles. | | | | | |
| 3. She scored the winning | | | | | |
| 4. Keep the ball from rolling in the | | | | | |
| 5. We lemonade for 50 cents. | | | | | |
| 6. That sr | nail is so | | | | |
| 7. My hurts! | | | | | |
| 8. It's cold! Put on your | | | | | |
| 9. It's hot! Open the please. | | | | | |
| 10.She us to go home. | | | | | |



i/ie/igh/y





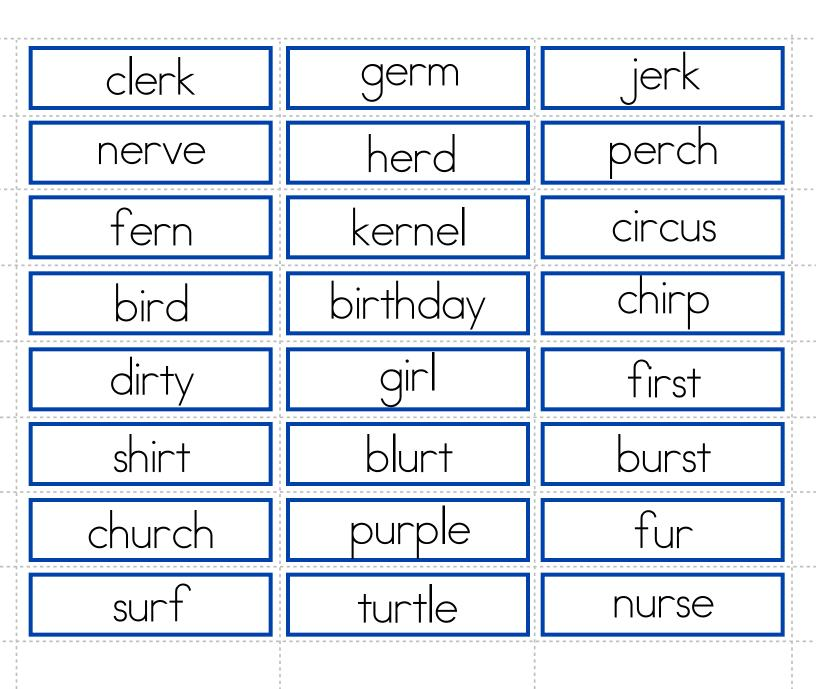
i/ie/igh/y

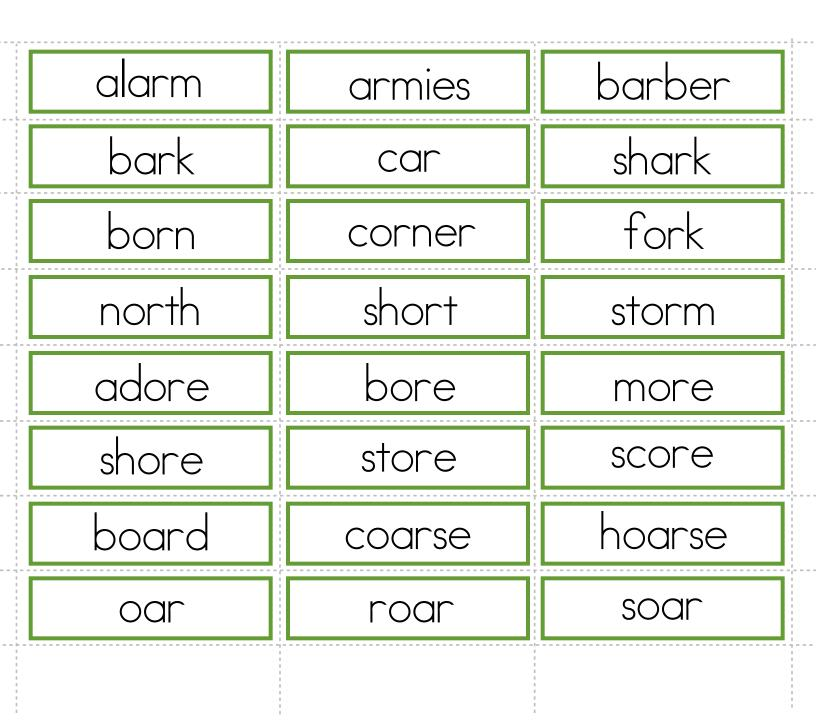
i/ie/igh/y

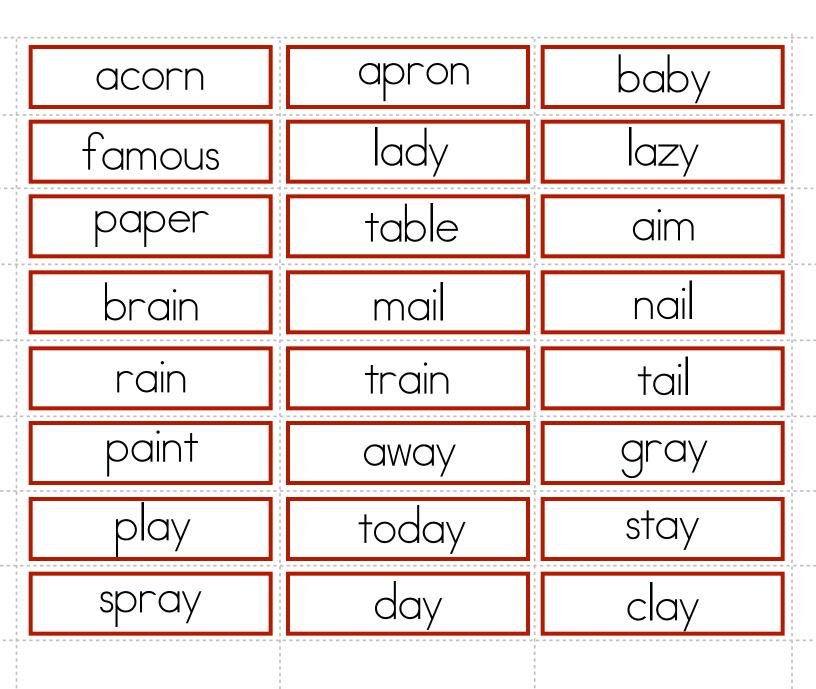
Fill in the Blank

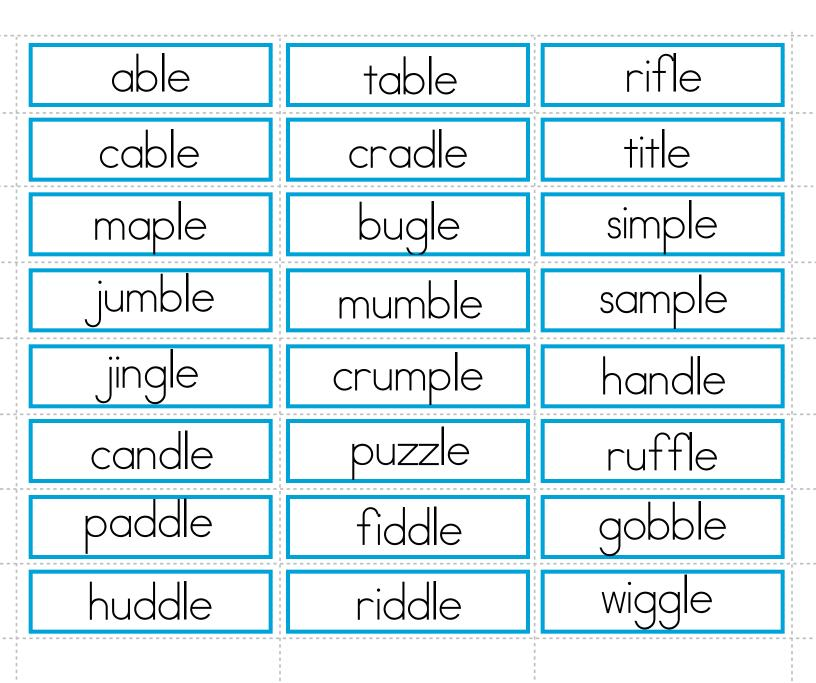
Write the word in the blank to complete the sentence.

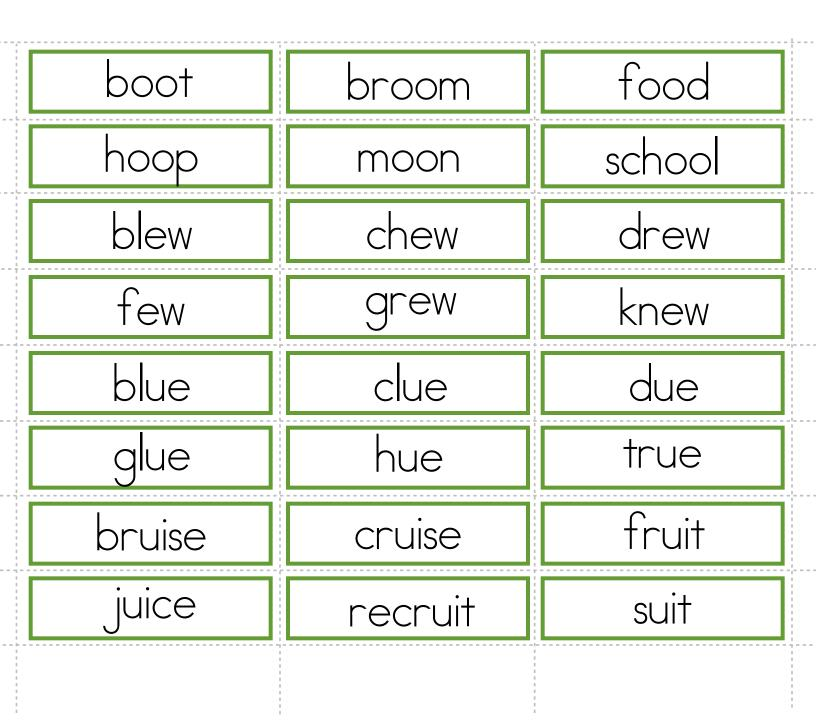
| | | | July | | | |
|---------------------------------------|--------|--------|-------------|--------|--|--|
| right | bright | tight | cries | tiger | | |
| I. Strawberry is my favorite dessert. | | | | | | |
| 2. He nee | eds to | ł | nis shoes. | | | |
| 3. The sun is so I need sunglasses! | | | | | | |
| 4. She was born in the month of | | | | | | |
| 5. I got all the answers on the test. | | | | | | |
| 6. The is flying the airplane. | | | | | | |
| 7. My teacher is so | | | | | | |
| 8. The baby at night. | | | | | | |
| 9. My shoes are too | | | | | | |
| 10.1 saw a | | when I | went to the | e zoo. | | |

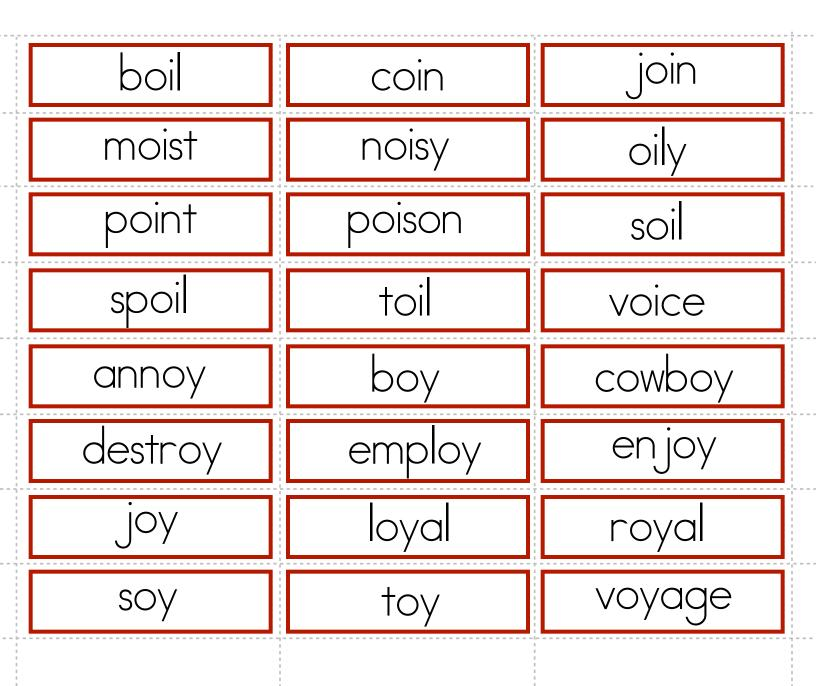


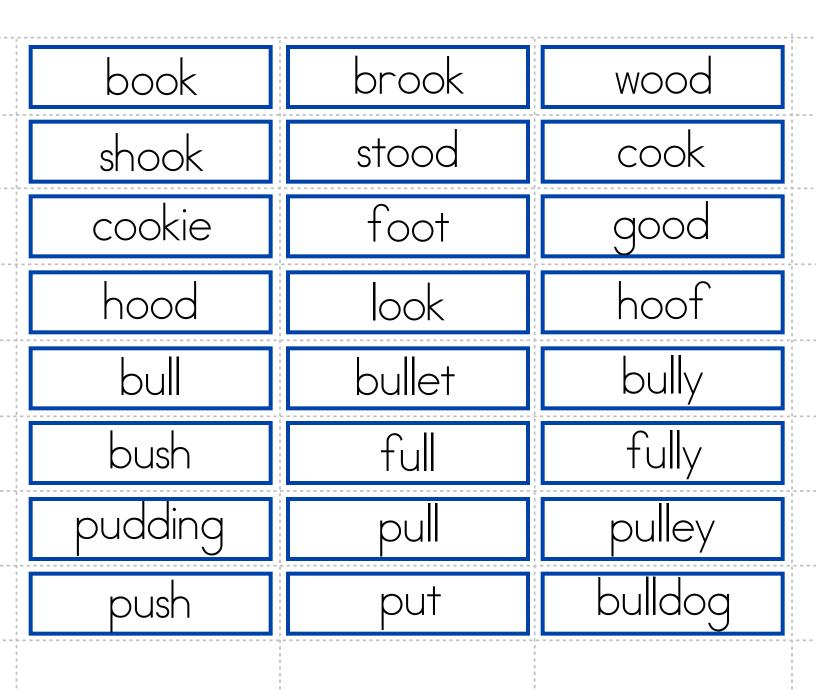




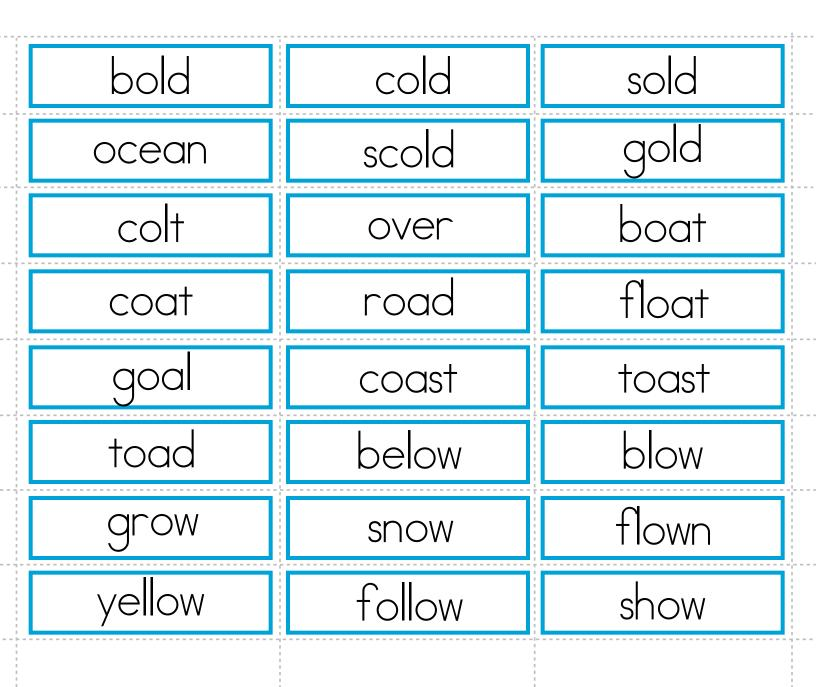


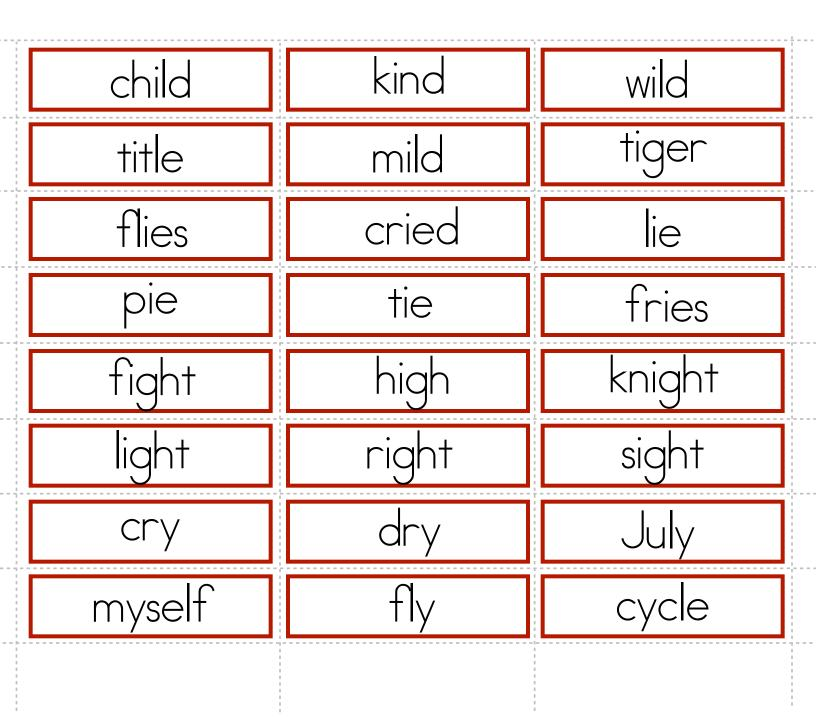












Thank You!

Thank you so much for downloading this product. I truly appreciate your business.

Terms of Use:

•All pages of this product, including the clip art images, are copyrighted. You may not create anything to sell or share based on this packet.

This product is for one teacher use only. Do not share with colleagues. If they like the product, please send them to my TpT store or to the Make, Take & Teach website.
You are permitted to share the cover image of this product on your blog or via social media as long as you link back to my blog post showcasing the product or the product link on TpT or the MT&T website.

For free printables and other teaching ideas, be sure to visit <u>our blog</u>, the <u>Make</u>, <u>Take & Teach website</u> and follow us on <u>Facebook</u> and <u>Pinterest</u>.



Julie